

# **Effortless label printing - for all applications**

The QL-720NW uses Brother DK label rolls. Supplied on a spool that incorporates a roll guide, this ensures that the label is always installed correctly, and recognises the size of label inserted, and you get none of the alignment problems associated with printing labels in a traditional printer. So whether you are printing just one label, or several at a time, the Brother QL-720NW ensures each label prints perfectly, time after time.

## **Technical Specifications**

#### Items included

QL-720NW Professional Label Printer

2 x starter rolls:

- 29 mm x 90 mm standard address labels (100 labels) - 62 mm continuous length paper tape (8 metres)

USB and power cables CD-ROM containing label design software, printe

drivers and user guides Quick setup guide and warranty card

#### **QL-720NW Label printer**

128 mm(W) x 236 mm(D) x 153 mm(H) 1.20kg (excluding DK roll) 4: (power, WiFi, feed, cut)

Control panel buttons Durable auto cutter Power supply Internal power supply Direct thermal DK rolls (DK die-cut labels / DK continuous length tape) Max. roll / print width 62 mm / 59 mm

Min. /Max. label length 12.7 mm / 1 metre Print head resolution 300 dpi / 720 dots

150 mm/sec ¦ 93 standard address labels/min (USB) 10/100 Base TX Wired LAN ¦ USB 3.0 (full speed) Print speed IEEE 802.11b/g/n Wireless LAN

#### **Software**

Font styles

Number of frames

Screen capture Multi line printing Multi block printing Vertical printing Rotate printing Number of copies

Mirror printing

Sequential numbering Barcode protocols

Dimensions

Print method

Roll type

#### P-touch Editor Lite LAN

All installed truetype fonts Font support / fonts supplied 4 styles: Normal, Bold, Italic, Underline

BMP, JPG, JPEG, PNG, TIF, GIF, DIB, WMF, EMF, ICO Image file formats support 2 - 200

1 - 200 / A - Z / a - z

Database / file link support Add-in support Automatic date and time printing Languages

English / Danish / Dutch / French / German / Italian / Norwegian / Portuguese / Spanish / Swedish / Finnish / Czech / Polish / Hungarian / Simplified Chinese / Slovak / Slovene / Romanian / Croatian / Bulgarian / Russian / Turkish / Japanese / Traditional Chinese / Korean / Traditional Chinese / Korean / Thai /

### System requirements PC/Mac® Windows® XP SP3 or higher, Windows Vista®

Operating System

Minimum CPU

Hard Disk Free Space USB Port

Wireless LAN Wired LAN Graphics

As recommended by operating system specification Windows®:70MB or more I Mac:200MB or more USB Spec. 1.1, 2.0 or 3.0 protocol IEEE 802.11b/g/n 10/100 BASE-TX

800x600 pixels / 16 bit colour depth minimum CD-ROM / DVD-ROM drive

Windows® 7, Windows Server® 2003, Windows

Server® 2008/2008 R2 Mac OS X 10.5.8 - 10.7











#### P-touch Editor 5

All installed truetype fonts / 17

11 styles: Normal, Bold, Italic, Outline, Shadow, Shadow Light, Horizontal, Surround, Frame Out, Inverted Text, Underline

BMP, JPG, JPEG, PNG, TIF, GIF, DIB, WMF, EMF, ICO

CODE39, CODE128, UCC/EAN-128 (GS1-128), ITF(I-2/5), CODABAR (NW-7), UPC-A, UPC-E, EAN-13 (JAN13), EAN-8, ISBN-2 (EAN-13 AddOn2), ISBN-5(EAN-13 AddOn5), POSTNET, Laser Bar Code, GS1 DataBar (RSS) (Omnidirectional, Truncated, Stacked), PDF417, QR Code, Micro QR code, Data Matrix, Maxicode csv, txt, mdb, xls, Microsoft SQL Server Database

Microsoft Word / Excel / Outlook (Office 2000/2003/2007/2010)

English / Danish / Dutch / French / German / Italian / Norwegian / Portuguese / Spanish / Swedish / Finnish / Czech / Polish / Hungarian / Simplified Chinese / Russian / Turkish / Japanese / Arabic / Thai / Vietnamese






Brother International Europe Ltd Brother House,1 Tame Street Audenshaw, Manchester M34 5JE Tel: 0161 330 6531; Fax: 0161 931 2537









## **Professional Wired & Wireless Network Label Printer**

Having both wired and wireless networking, the QL-720NW is the professional solution for labelling on demand.

www.brother.eu

- Built-in 10/100 Base-TX network port - Built-in IEEE 802.11 b/g/n wireless LAN
- Print up to 93 labels/minute and up to 300 x 600 dpi
- Built-in automatic label cutter
- Incudes 2 rolls of labels and software





## Give your company a professional image

Achieve a more professional finish and improve office efficiency through the use of labelling. Envelopes, packages and parcels can be professionally addressed using one of the many sizes of label available, and can even include your business logo if required. Within your organisation, ensure important information can be located quickly through the clear identification of files, folders, CD and DVD discs.

«WiFi» \_abel Printer another GL-720NW

brother



**10/100 BASE-TX NETWORK**Offers the most reliable networking connection for

sharing between multiple users.




EASY TO CHANGE ROLLS

Each roll is supplied on a spool that simply slots into the correct position in the printer every time.



WIRELESS & USB
INTERFACES
Connect to one PC using the
USB interface, or multiple PC's
using wireless LAN.





using the built-in

automatic cutter.

UP TO 300 x 600 DPI PRINT RESOLUTION Produce easy-to-read labels with crisp text and high quality graphics.



UP TO 93 LABELS/MINUTE

If you are printing one or several labels at a time, the QL-720NW will have them ready in just a few seconds.

## Professional built-in wired & wireless networking

Networked devices offer much more flexibility than a single user solution. Multiple users can now connect to one machine, so all can benefit by producing professionally printed, customised labels whenever required. By offering both wired and wireless networking as standard, the label printer can be placed anywhere within your organisation.



### P-touch Editor Lite LAN

This networked label design software is easy to set up and use. Simply copy the files to a shared network drive that all users have access to, and when first run it will automatically find the networked QL-720NW and place a shortcut on the user's PC. No printer driver or software needs to be installed on each user's PC.



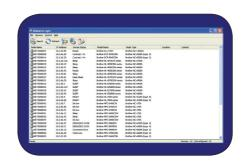
### P-touch Editor 5

This professional label design software offers integration with Microsoft Word, Excel and Outlook so you can print labels directly from these applications. Simply highlight the address, text or information you require, then click the "P-touch" icon in the toolbar to print your label immediately. Barcodes, graphics, frames and other information can be added to your labels, whatever your requirements may be.



#### **Brother iPrint & Label**

With the free Brother iPrint & Label app, you are now able to quickly and easily create and print labels directly from your iOS or Android device to your Brother QL-720NW. Available through your device's app store.



### **BR Admin Light**

Currently used by network administrators to configure Brother inkjet and laser printers, this powerful software can now also be used to set-up and install the QL-720NW onto your corporate network, making one solution for all Brother networkable products.



**Paper Labels** 



















