




Premium Upgrade Kit II





#### What's in the Box

# Activation card for embroidery patterns and quilt designs and new features:

- 50 Embroidery motifs
- 6 Decorative fill patterns
- 5 Hexagon Quilt sash patterns for the auto split sash features
- 5 Two colour & 5 Hexagon quilt sash patterns
- Triple stitch option for quilt sash patterns choose single or triple stitch
- End point setting function for sewing by detecting the mark of sticker using built-in camera
- My Design Snap app (image transfer function)
- 4 Sheets of End Point Stickers







**Embroidery** 

## Beautiful new designs

- 50 New Embroidery Patterns
- Border and corner patterns, perfect for use with the new Magnetic Sash Frame (optional accessory)
- Frame and variety type designs
- Quilt type designs

















## QUILT BROIDERY

Are you a quilter who wants to dabble in embroidery or an embroiderer who wants try their hand at quilting?

The Luminaire Innov-is XP1 has five options of two-colour quilting sash designs, perfect for eye-catching, colourful borders. Building upon the sensation of the auto-split designs, enjoy five hexagon shapes to give you more options and then choose from either single or triple stitch for quilt sashing to let your stitches stand out on your projects.

We call it "Quiltbroidery!"











#### **Built-in Hexagon Shapes for Auto Split-sash**

QUILT BROIDERY

- Five hexagon shapes that give you more options for your embroidery/quilting projects!
- Can preset size and machine will split into correct sections
- Rotate the fabric to attach the frame for next pattern













#### Two-colour quilting sash designs

Expand your creative output by selecting from five two-colour quilting sash designs - perfect for eye-catching, colourful borders.

Five new designs

## QUILT BROIDERY












## Triple stitch option for quilting sash patterns

QUILT BROIDERY

Choose from either single or triple stitch for quilt sashing giving more thickness to your stitches and to let them stand out on your project.












#### **Auto-split of large quilting sashes**

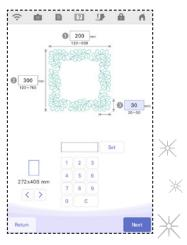
Easily connect your patterns for beautiful quilt borders!

Just choose the size of your border and the size of your hoop, and the Luminaire Innov-is XP1 will automatically split the designs in multiple hoopings.

Or, use the Brother-exclusive Hoopnetic Magnetic Sash Frame to simply slide the fabric to the next area to be embroidered.

## QUILT BROIDERY













**Embroidery** 

#### **Embroidery features**

Embroidery order editing:

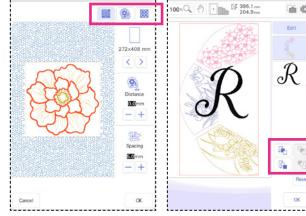
Switch the order of the patterns for optimal sewing

Easy stippling or echo patterns in embroidery mode:

 Simply select from embroidery edit screen (same patterns as on My Design Center)

#### Background colour adjustment:

- Switch between Light/Dark/Off
- Outline recognition
- Zoom in up to 400%











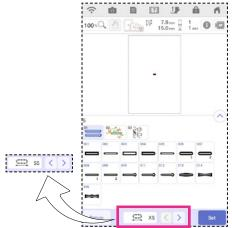
#### **Embroidery buttonholes**


Embroidery

Smaller width for embroidery buttonhole patterns.

Smaller size options added:

- XS 0,78" / 20 mm
- XXS 0,4" / 10 mm














## My Design Center decorative fill options

My Design Center

Enjoy more designs with the Brother-exclusive My Design Center with 6 additional decorative fill options inspired by geometric shapes, basket weaves, leaves and bubbles.









Sewina

## **End point sewing function**

Utilizing the built-in camera-like feature in the InnovEye Plus Technology, you can now stop your stitch in the perfect place by just placing the Snowball End Point Sewing Sticker on your project.

· Camera detects the sticker and determine the end point

Use this function for both utility and character decorative stitches

#### Stop mode -


machine will stop sewing at the sticker position even if in the middle of a sewing pattern

#### Pattern adjusting mode -

machine will adjust pattern size so that the machine can stop at the end of the pattern

(the pattern size will automatically be adjusted)







## My Design Snap mobile app for image transfer

My Design Center

Transfer images wirelessly with the My Design Snap mobile app.

Select a picture of line art or an illustration from your iOS or Android<sup>TM</sup> mobile device and send it directly to the Luminaire Innov-is XP1 through your wireless network.

Personalisation and customisation are now available in seconds.

Select, Send, Edit and Create.








## FREE Update - Enhanced projector features

Projector

More operational icons to project onto fabric and to operate with the 2-in-1 sensor pen.

- Adjust pattern
- Adjust pattern and guideline
- Guideline











## **Brother-exclusive Hoopnetic Magnetic Sash Frame\***



- · Hoop thick materials with ease.
- Avoid fabric shifting and the need to rehoop the fabric when connecting designs or embroidering large areas.
- Just slide the fabric on the frame for the next area to be embroidered.
- Size: 7 x 14" (180 x 360 mm)

## Perfect for quilts!







## **Optional magnifying glass\***

The magnifying lens easily attaches to your Luminaire Innov-is XP1 and has two layers/powers that you can easily flip down to see without straining your eyes.











## The following functions have been enhanced with the software version 3.04.

#### Sewing

- **Projector Function**
- Guideline

#### **Embroidery**

- The optional magnetic sash frame can be used on the machine - 360 mm × 180 mm (14 inches × 7 inches)
- Aligning the Embroidery Patterns

#### My Design Center

- Transparency Adjustment
- Saved Scanned Images
- Line Scan

#### **Upgrade KIT Enhancements**

Some functions of optional Upgrade KIT I have been enhanced











Visit **support.brother.com** to download free update











Upgrade to the next level







